
New Products

CONTACT No. 408



7.2 and 7.7 mm Square Rotary
Switches with 3.1 to 3.3 mm Height
for High-Density Mounting



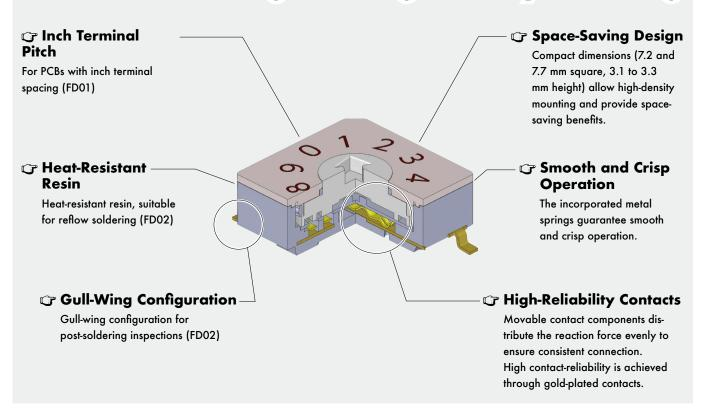
FD01 Series / FD02 Series
Straight PC / SMT

Ultra-Thin DIP Rotary Switches

NKK SWITCHES CO., LTD.



7.2 and 7.7 mm Square Rotary Switches with3.1 to 3.3 mm Height for High-Density Mounting



▶ General Specifications

General Specifications											
Rating (Resistive Load)	0.4 VA maximum, 20 V maximum, AC/DC	Operating Temperature Range	-25°C to +85°C								
Contact Resistance	100 mΩ maximum (at 20 mV, 10 mA)	·	FD01 Series ▶When using soldering iron: Rank B								
Insulation Resistance	250 V DC, 1 GΩ minimum		▶When using solder bath: Rank B								
Dielectric Strength	250 V AC for 1 minute minimum	Solder Heat Resistance	FD02 Series ► When using soldering iron: Rank B								
Mechanical Life	10,000 operations minimum		► When using reflow: Rank A								
Electrical Life	10,000 operations minimum		Refer to instructions in the full-line catalog.								

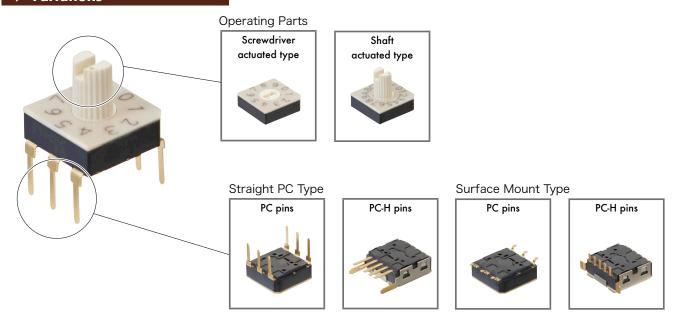
Each rated value/performance value is obtained through independent testing. Therefore, the same results are not guaranteed under complex conditions. For testing conditions and judgment criteria, please refer to the full-line catalog.

Truth Tables (Circuits & Positions) ● indicates connection to C (common).																																	
	FD01FR16P FD02FR16P			_	FD01FR16H FD02FR16H					FD01KR16P FD02KR16P						FD02FC16P F						FD01FC16H FD02FC16H											
Model	podel FD01FR10P FD01KR10P FD02FR10P FD02KR10P					_	FD01FR10H FD02FR10H										FD01FC10P FD02FC10P						FD01FC10H FD02FC10H										
Position		0	1	2	3	4	5	6	7	8	9	Α	В	С	D	Е	F	0	1	2	3	4	5	6	7	8	9	Α	В	С	D	Ε	F
	1		•		•		•		•		•		•		•		•	•		•		•		•		•		•		•		•	
	2			•	•			•	•			•	•			•	•	•	•			•	•			•	•			•	•		
Code	4					•	•	•	•					•	•	•	•	•	•	•	•					•	•	•	•				
	8									•	•	•	•	•	•	•	•	•	•	•	•	•	•	•	•								
		R: Front (real) code										C: Rear (complementary) code																					

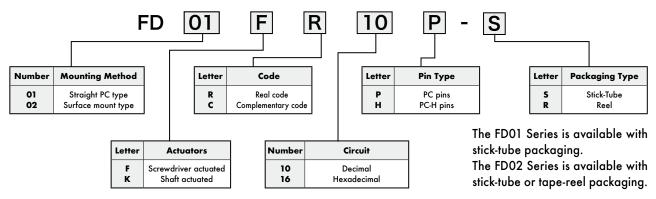
FD01/FD02 Series Ultra-Thin DIP Rotary Switches



▶ Variations



▶ Typical Ordering Example



▶The Shaft actuated type is only available for models with "Real code" and "PC pins."

▶ Sales Start Date

February 8,2024

www.nkkswitches.eu

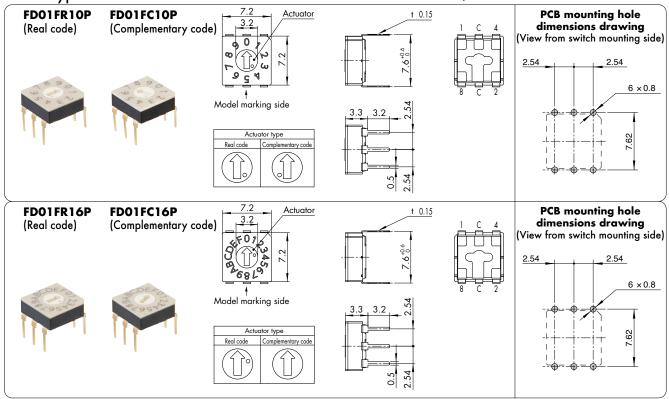
FD01 Series Ultra-Thin DIP Rotary Switches



► Screwdriver Actuated Type

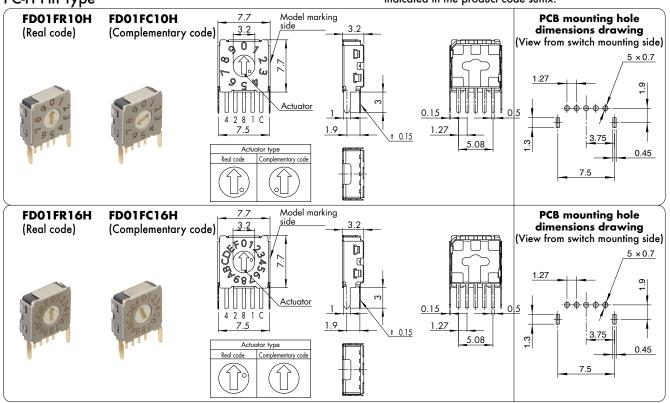


When ordering, please include the packaging type code indicated in the product code suffix.



PC-H Pin Type

When ordering, please include the packaging type code indicated in the product code suffix.



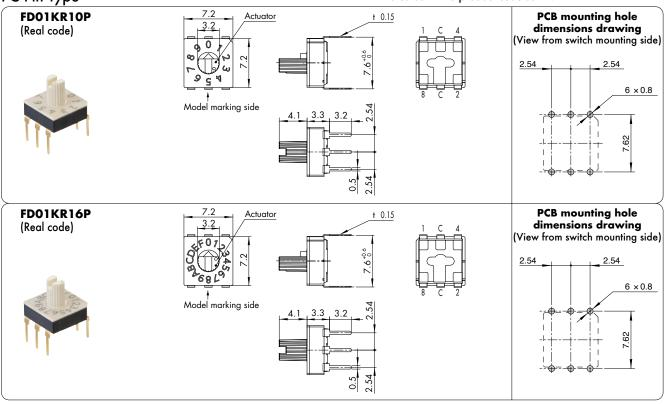
FD01 Series Ultra-Thin DIP Rotary Switches



▶ Shaft Actuated Type

PC Pin Type

When ordering, please include the packaging type code indicated in the product code suffix.



▶ Handling Instructions

Soldering

Make sure the positions are set as follows when soldering. Note that the positions are set this way when shipped.

FD01FR10P, FD01FR16P, FD01FR10H,
FD01FR16H,FD01KR10P, FD01KR16P: Position 0
FD01FC10P, FD01FC10H: Position 7
FD01FC16P, FD01FC16H: Position F

Do not wash the entire switch

Use alcohol-based cleaning fluid to remove flux on the PCB side after soldering.

Mounting

Work carefully to avoid applying mechanical stress to the contacts (e.g., due to PCB warping after soldering).

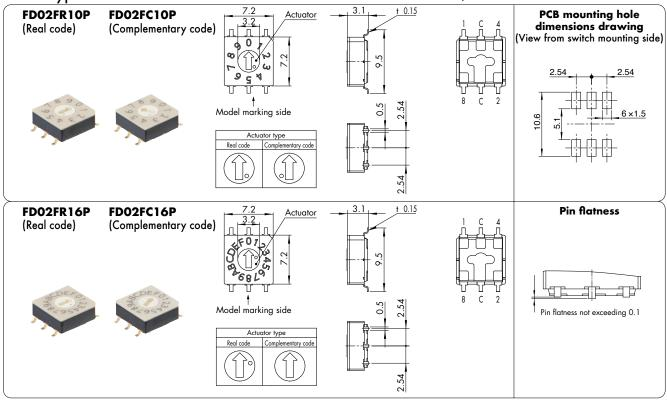
FD02 Series Ultra-Thin DIP Rotary Switches



► Screwdriver Actuated Type

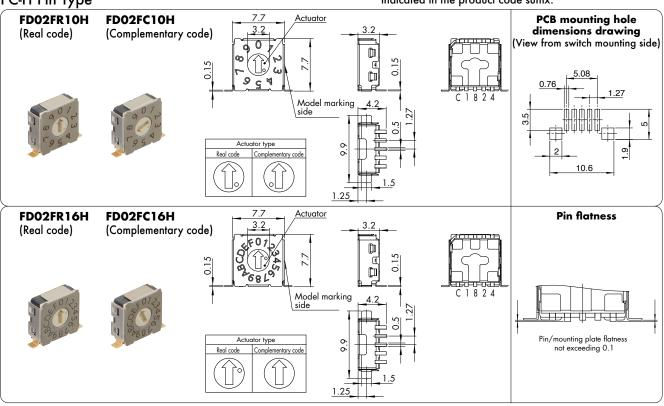


When ordering, please include the packaging type code indicated in the product code suffix.



PC-H Pin Type

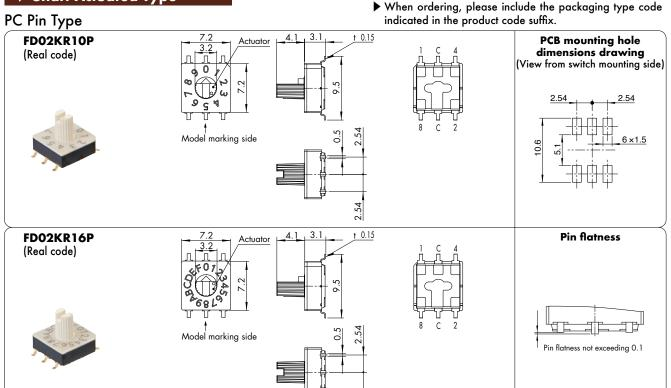
When ordering, please include the packaging type code indicated in the product code suffix.



FD02 Series Ultra-Thin DIP Rotary Switches



▶ Shaft Actuated Type



▶ Handling Instructions

Soldering

Make sure the positions are set as follows when soldering. Note that the positions are set this way when shipped.

FD02FR10P, FD02FR16P, FD02FR10H, FD02FR16H, FD02KR10P, FD02KR16P: Position 0
FFD02FC10P, FD02FC10H: Position 7
FD02FC16P, FD02FC16H: Position F

Do not wash the entire switch.

Use alcohol-based cleaning fluid to remove flux on the PCB side after soldering.

Mounting

Work carefully to avoid applying mechanical stress to the contacts (e.g., due to PCB warping after soldering).

FD01/FD02 Series Ultra-Thin DIP Rotary Switches



▶ Packaging Types

The **FD01** Series is available with stick-tube packaging. The **FD02** Series is available with stick-tube or tape-reel packaging.

Packaging type suffix codes

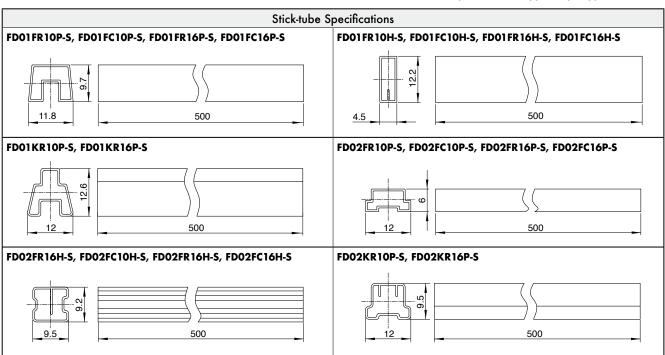
Stick-tube: -S Tape-reel: -R Stick-tube packaging

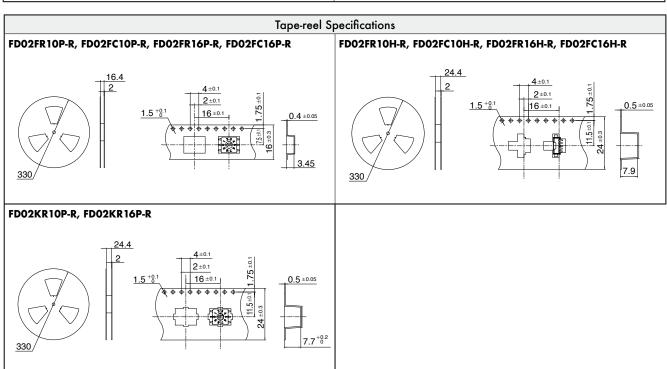
FD01: 60 units per tube for PC and PC-H pin types

FD02: 60 units per tube for PC pin types, 45 units per tube

for PC-H pin types Tape-reel packaging

FD02: 1,000 units per reel for F type PC pin types 500 units per reel for F type PC-H pin types 500 units per reel for K type PC pin types





NKK SWITCHES EUROPE GMBH

Alfred-Herrhausen-Allee 3-5, 65760 Eschborn, Germany

Tel: +49 61 96 400 189

Web: www.nkkswitches.eu E-mail: contact@nkkswitches.eu